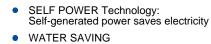


DLE110A2N V900 TN78-9 V900

Auto Faucet Deck Mounted (Cold Water Only)





eatures

TOTO aerated bubble technology adds air to the water to achieve full water jet

Hands-free usage increases hygiene

Specifications 5

Flow Rate: 2.4L/min

Water Pressure: 0.05MPa ~ 0.75MPa Finish: Nickel Chrome

Parts description

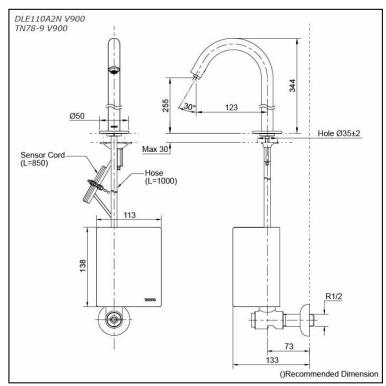
DLE110A2N V900 Auto Faucet (Spout Only)

TN78-9 V900 Self-Powered Controller (Cold Water)



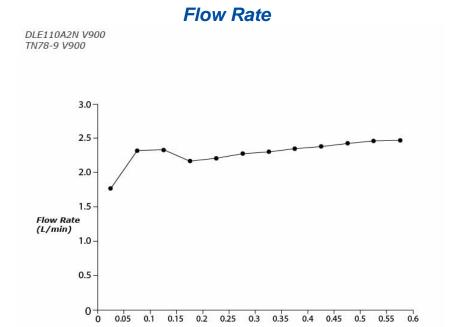






AUTO FAUCET

Pressure (mPa)



2/2