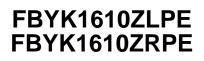


BATHTUBS

ENAMELED CAST IRON Non-Apron Bathtub



Features

- Elegant, graceful design gives a comfortable experience
- Cast iron construction provides years of durability
- Whirlpool massage body gently and passionately
- Slip-resistance surface

Specifications

Size:	1650W x 900D x 548H mm
Material:	Enameled Cast Iron
Actual Capacity:	185L
Massage Type:	Whirlpool
Pop-up Waste:	Not Included

Parts description

Fitting not included

- FBYK1610ZLPE Enameled Cast Iron Non-Apron Bathtub (w/o Hand Grip, w/ Whirlpool) (L-type)
- FBYK1610ZRPE Enameled Cast Iron Non-Apron Bathtub (w/o Hand Grip, w/ Whirlpool) (R-type)

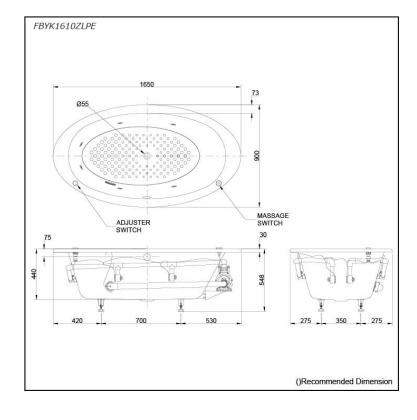
Optional Parts



Golors

White



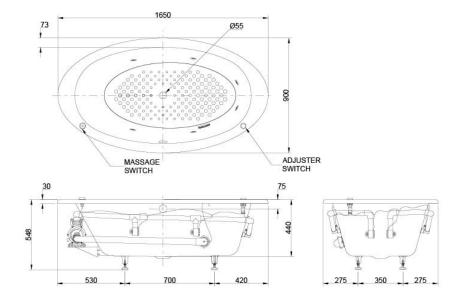


03052024

FBYK1610ZLPE FBYK1610ZRPE

BATHTUBS

FBYK1610ZRPE



()Recommended Dimension